

## **Cladding Lamella Groove 20**

Create a grooved surface with Lamella Groove 20 for ventilated steel and aluminium facade systems.

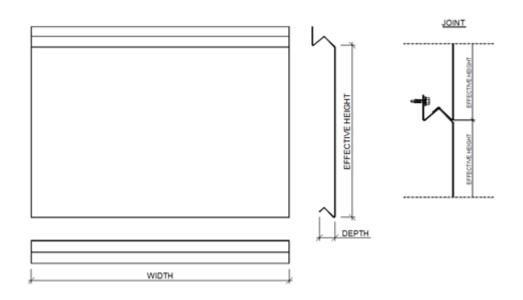
#### **Ruukki® Emotion**

Available also with perforation and backlighting.



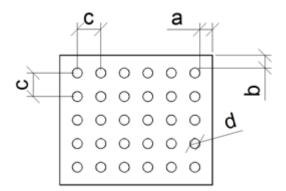
SEND CONTACT REQUEST

### **Properties**



Model name	Cladding Lamella Groove 20
Effective height	Standard 300 mm (150 - 300 mm)
Width	150 - 4000 mm
Depth	40 mm
Fastening Style	Hidden

#### Perforation layout



Dimension/hole	mm
а	≥10

b	≥10
С	≥ d+25
d	16, 20, 30, 40, 50, 60

Symmetrical perforation: Fully perforated in symmetrical square layout. Only 1 hole size (d) and distance (a, b, c) per product.


Art perforation: Fully or partly perforated in freely chosen locations. All hole sizes (d) and distances (c) available per product.


### **Materials**

Material	Material thick ness (mm)	Weight (kg/m <sup>2</sup> )	Surface treat ment	Available with perforation	Minimum order a mount (m2)	Reactio n to fire
Steel	1.2	9.7	GreenCoat Hia rc	No	Standard colours: No limitations Extended colours: 900	A1
	1.2	9.7	Powder coatin g	Yes	100	A2 - s1,d 0
Aluminium	2.0	5.6	Powder coatin g	Yes	250	-
	2.0	5.6	PVDF coating	Yes	250	-
	1.5	4.2	Powder coatin g	Yes	250	-
	1.5	4.2	PVDF coating	Yes	350	-
Rheinzink	1.0	7.4	Pre-patinated (no coating)	Limited	100	A1
Copper, Bras s & Bronze	1.0	9.3	Pre-patinated (no coating)	Limited	60	A1
	1.5	13.9	Pre-patinated (no coating)	Limited	60	A1
Stainless ste el	1.0	8.2	Smooth (2B)	Limited	125	A1
	1.0	8.2	Wet grinded (4 N)	Limited	125	A1

### **Coatings and colors**

Colour c hart	Coating	Colour
Standar d	GreenCoat HIARC (stee I)	RR20, RR21, RR23, RR40, RR41, RR42, RR43
	GreenCoat HIARC Matt (steel)	RR40, RR41, RR45
Extende d	GreenCoat HIARC (stee I)	RR11, RR22, RR24, RR26, RR29, RR30, RR31, RR32,RR33, RR34, RR35, RR36, RR37, RR44, RR45, RR750 More RR colours
	PVDF (aluminium)	Most common RAL colours
	Powder paint (steel&al uminium)	RAL colours





### **BIM objects**



#### Download BIM objects to your desktop

ProdLib brings Ruukki products as BIM models directly to your desktop in 3D form for design programs AutoCAD, Autodesk Revit, Archicad and Tekla Structures. Product libraries compile all necessary design models and detailed drawings in one place. Library updates are automatically notified, so as a user you can be sure that your product information is constantly up to date. ProdLib can also be used as a standalone desktop application.

Go to BIM library

### **Download documents**

#### **Declaration of performance**



**Declaration of Performance 25/PP/PAR - Cladding products** PDF, 48.8 KB

#### **Order form**



Ruukki cladding lamellas order form\_2.3.3 XLSM, 1.0 MB

#### **Maintenance instructions**



**Ruukki Cor-Ten facades - maintenance instructions** PDF, 70.3 KB



**Ruukki powder coated facade claddings - Maintenance instructions** PDF, 0.6 MB



**Ruukki colour coated steel - Maintenance instructions** PDF, 0.6 MB

#### **Accessory documents**



EN\_Cladding\_Accessories\_02\_2020
PDF. 3.6 MB

### References



Commercial buildings -Lohi shopping center

Lohi is a 3-storey shopping center with a surface area of 22,000 square meters in the center of Lohja and home to 15 stores and 4 restaurants.



**Maritime Centre Vellamo** 

Maritime Centre Vellamo in Kotka is shaped like a large wave, and its facade sparkles like the rippling surface of water.



# Rescue Department building in Puolanka, Finland

Ruukki was selected as the supplier with its cost-effective solutions and quick and easy installation. The building is an elegant ensemble with a façade finishe...

See all cladding lamella references